







Sierra Wireless AirLink® Antenna: 3-in-1 SharkFin

AirLink® Antenna: 3-in-1 SharkFin

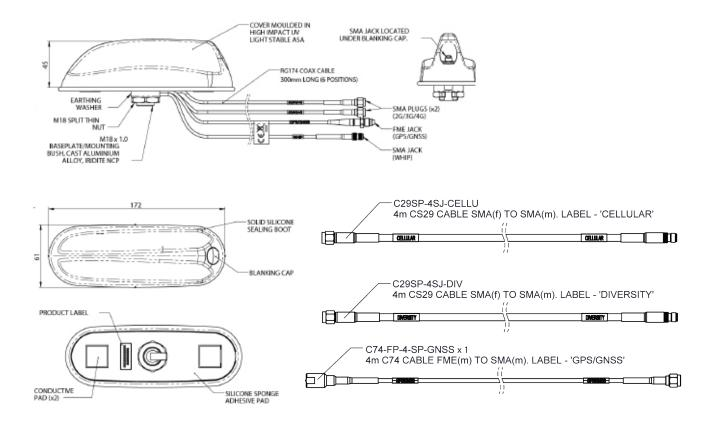
Tested and certified to operate with AirLink routers and gateways, the 3-In-1 SharkFin has a compact OEM style housing that contains 2x2 MiMo antenna elements for 2G, 3G, and 4G LTE frequencies and an active antenna for GNSS with 26dB gain LNA.

		Specification
PART NO.		6001119
ELECTRICAL DATA		
Frequency Range	Elements 2 & 3	698-960, 1710-2170, 2500-3800MHz
Operational Bands	Elements 2 & 3	2G/3G/4G LTE
Peak gain: Isotropic	Elements 2 & 3	2dBi (698-960MHz), 5dBi (1710-3800MHz
Isolation with 4m/13' CS29	Cellular	>11dB
Typical Efficiency w/o Cable Loss	Elements 2 & 3	> 50%
Correlation Co-efficient	Elements 2 & 3	< 0.2
Polarisation		Vertical
Pattern		Omni-directional
Impedance		50Ω
Max Input Power		25W
MECHANICAL DATA		
	Total Height (excluding whip)	50mm (2.2")
Dimensions	Length	170mm (6.77")
	Width	60mm (2.4")
Operating Temp		-40° / +80°C (-40° / 176°F)
Material		ASA, EPDM, Aluminium Alloy
Colour		Black
Weight		913g
Ingress Protection		IP 66

Sierra Wireless AIRLINK® ANTENNA: 3-IN-1 SHARKFIN

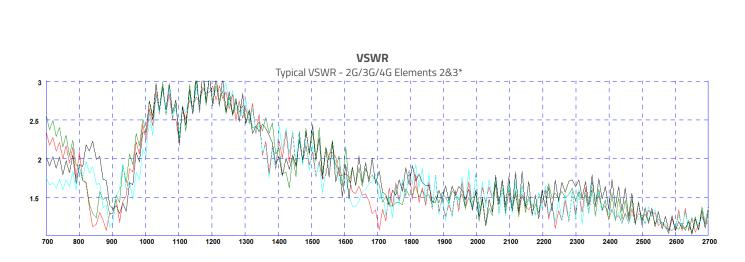
		Specification
GPS/GNSS DATA		
Frequency Range	Element 1	1562-1612MHz
VSWR		<2:1 ± 4MHz
Gain: LNA		26dB
Polarisation		Right Hand Circular
Operating Voltage		3-5V DC
Approval		E11
Current		<20mA
MOUNTING DATA		
Mounting Type		Bolt Mount
Mounting Hole		19mm (3/4")
CABLE DATA		
Cell / LTE Cables	Cable	C529
	Length	4m (13ft)
	Termination	SMA Plug
GPS Cable	Cable	CS29
	Length	4m (13ft)
	Termination	SMA Plug

TECHNICAL DRAWING



Sierra Wireless AIRLINK® ANTENNA: 3-IN-1 SHARKFIN

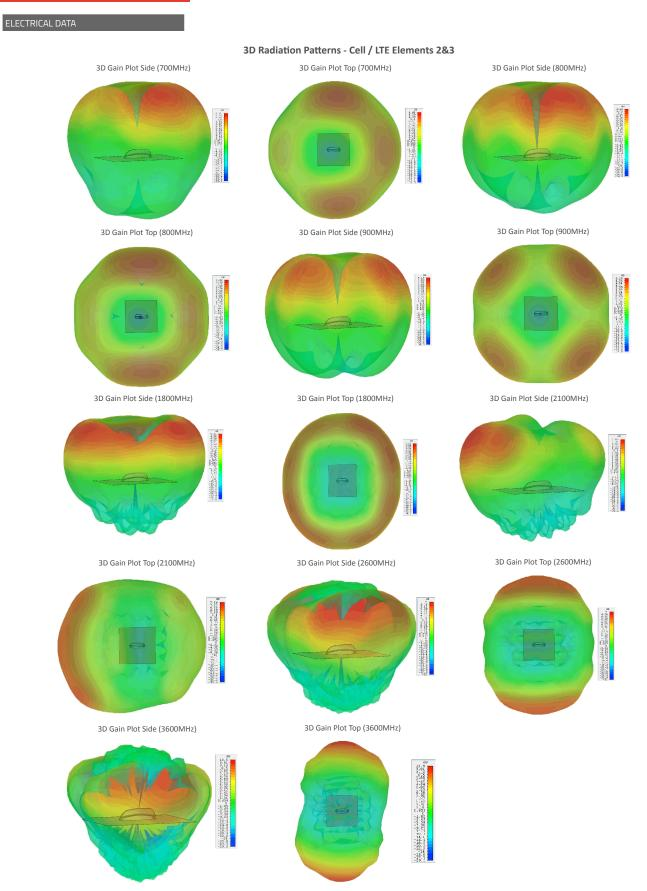
VSWR



*VSWR measured with no whip and 5m (16') of CS29 cable Black & Blue = no ground plane Green and Red = 600x 600mm (2'x2') ground plane



*Isolation measured with no whip and 5m (16') of CS29 cable Green Plot = 600x600mm (2' X2') ground plane Red Plot = no ground plane

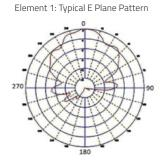


*3D radiation patterns simulated in CST Microwave Studio on a 600x600mm (2' X2') ground plane with both elements fed together.

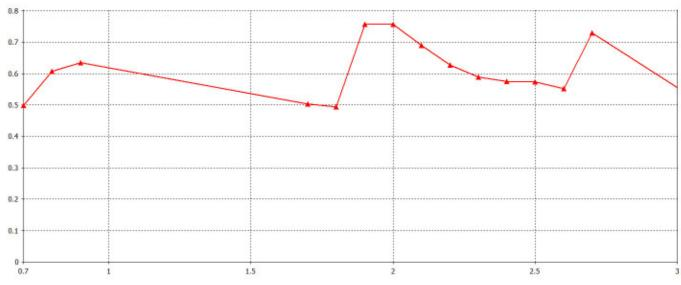
Sierra Wireless **AIRLINK® ANTENNA: 3-IN-1 SHARKFIN**

ELECTRICAL DATA

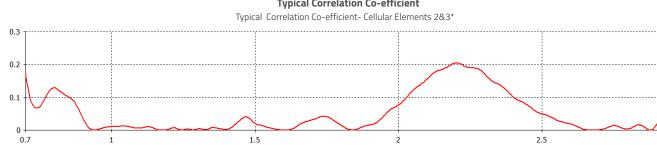
Typical Radiation Patterns - GPS/GNSS Element 1



Typical Total Efficiency Typical Total Efficiency - Cellular Elements 2&3*



* Efficient simulated in free space with no whip and no ground plane and no cable.



Typical Correlation Co-efficient

About Sierra Wireless

Sierra Wireless is building the Internet of Things with intelligent wireless solutions that empower organizations to innovate in the connected world. We offer the industry's most comprehensive portfolio of 2G, 3G, and 4G embedded modules and gateways, seamlessly integrated with our secure cloud and connectivity services. OEMs and enterprises worldwide trust our innovative solutions to get their connected products and services to market faster.

For more information, visit www.sierrawireless.com.

Sierra Wireless, the Sierra Wireless logo, AirLink, and the red wave design are trademarks of Sierra Wireless. Other registered trademarks that appear on this brochure are the property of the respective owners. © 2017 Sierra Wireless, Inc. 2017.10.01

*Correlation co-efficient simulated in free space with no whip, no additional cable and no ground plane

